





## Who we are

TH Real Estate, an investment affiliate of Nuveen (the investment management arm of TIAA), is one of the largest real estate investment managers in the world with c.\$99bn in AUM. We provide access to every aspect of real estate investing. With offices in 20 cities throughout the US, Europe and Asia-Pacific, over 500 professionals and 80 years of investing experience, the platform offers impressive local expertise coupled with a sophisticated global perspective.

We invest in Tomorrow's World for the enduring benefit of our clients and society. Our investment, asset management and corporate strategies grow from an understanding of the structural trends that we believe will shape the future of real estate and responsible investing beyond market cycles. This 'Tomorrow's World' approach sits at the core of our investment process and business operations, informing our long-term view of real estate investments.

# Our approach

We live in a world that is constantly changing and this is heightened by challenging market conditions, evolving investor requirements, and increased sustainability pressures. The real estate industry is preoccupied with market cycles, but focusing on the immediate year ahead can come at a cost: opportunities to capture structural growth are often missed and investors risk long-term value erosion.

Our priority is to deliver outperformance for our clients and protect Tomorrow's World, by future-proofing today's investments and identifying the optimum investments for tomorrow. At TH Real Estate, our Tomorrow's World approach focuses on the bigger picture trends and insights that will impact the future use and demand for global real estate.





We aim to deliver value for our clients and society. Central to our fiduciary duty is the need to identify and manage the issues that are expected to impact on the performance of our clients' investments. We need to continuously pursue growth opportunities, whether that be capital or income, whilst minimising the risk of accelerated depreciation and early obsolescence within the portfolio of real estate assets that we manage. As occupier demand, investors' requirements, legislation, global climate and resource challenges evolve, our approach to future-proofing real estate continues to develop.



**Abigail Dean** Head of Sustainability

# Long-term energy reduction target

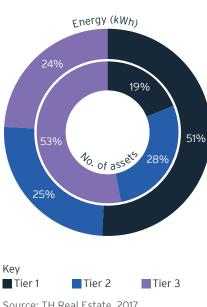


TH Real Estate has made a public commitment to reduce the energy intensity of its 134 million sq ft (c.12 million sq m), \$68bn global equity portfolio by 30% by the year 2030, based on a 2015 baseline. This builds on the target set in 2007 to reduce US energy consumption by 20% by 2020, a goal that has been achieved ahead of schedule. Our new commitment responds to and supports the ambitious goals for sustainable real estate established at the 21st Conference of the Parties (COP21) held in Paris in September 2015. We are embarking on a programme of work to improve the efficiency of properties across the portfolio. This will assist us in meeting the target and we expect to see significant progress made against it in the next few years.

In order to achieve the 2030 target, the global portfolio is structured into three tiers, based on the amount of energy consumed and the relative efficiency of each property, compared to the local market. There are different annual energy reduction targets applied to the assets within the three different tiers. Asset-level categorisation enables the Tomorrow's World programme to maximise energy efficiency gains across the portfolio and facilitates a house-level target-setting framework.

Our Tier 1 properties consume the most energy and are the most energy intense. We see the most aggressive energy reductions at these buildings. Fig.1 shows that Tier 1 properties make up 19% of our global portfolio by number, but account for more than half of our overall energy consumption.

Fig.1: Tier breakdown



Source: TH Real Estate, 2017 Note: As at 31 March 2017

# **30%** reduction by **2030**

**A+ rating** in Principles for Responsible Investment

EPA ENERGY STAR Partner of the Year **Sustained Excellence Award**for 10th year

Diverted **89% of waste** from landfill in Europe

**10 funds** were awarded **Green Stars** by GRESB in 2016

**56%** of our global office portfolio currently has **sustainability certification** 

Achieved a **5% reduction**in Greenhouse Gas
Emissions in the portfolio
of properties that we owned
throughout 2015 and 2016

Note: As at 31 March 2017

## Who we work with



























# Our achievements

### Achieved 10 Green Stars in the Global Real Estate Sustainability Benchmark

The Global Real Estate Sustainability Benchmark (GRESB) 2016 awarded our business 10 Green Stars for its European and US funds - an increase from eight last year. Two funds, the UK Retail Warehouse Fund and the Henderson UK Property PAIF were also ranked first in their peer group, with the UK Shopping Centre Fund ranked second in its peer group. The GRESB results recognised our funds for demonstrating global leadership in embedding sustainability throughout the property investment lifecycle.



### Named EPA ENERGY STAR Partner of the Year - Sustained Excellence Award

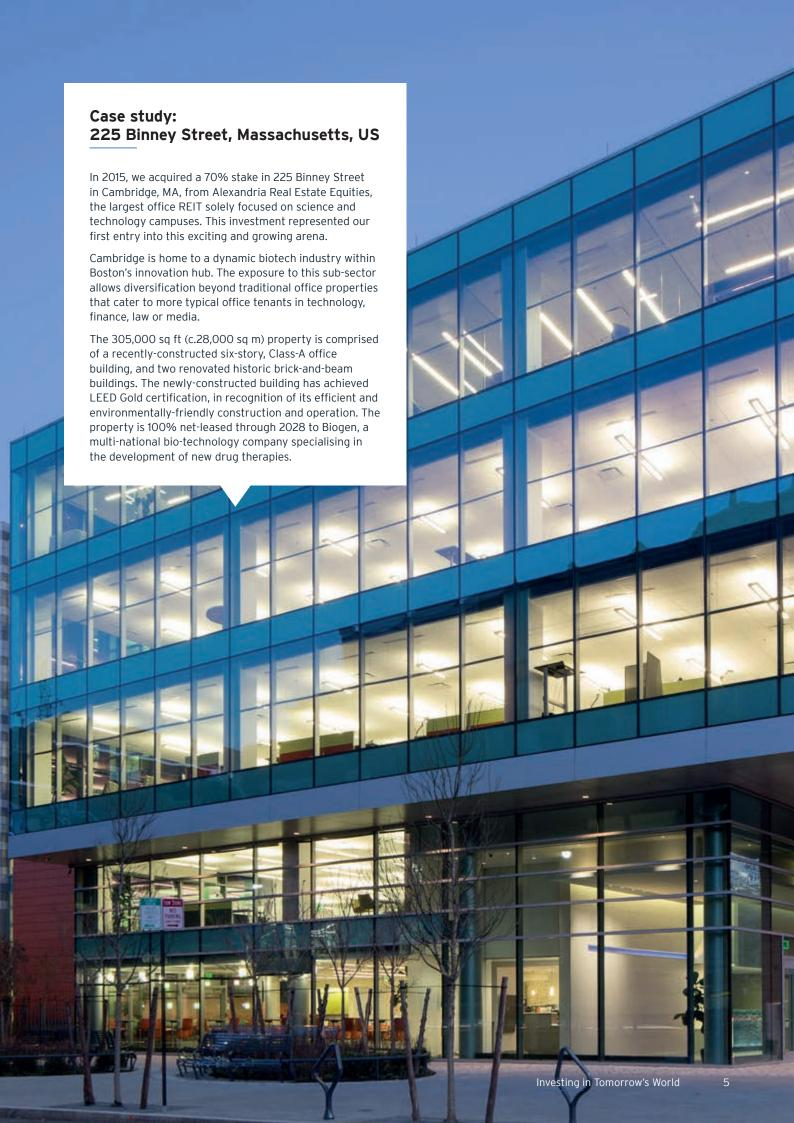
We are proud to have been named by the US Environmental Protection Agency as a 2017 ENERGY STAR Partner of the Year - Sustained Excellence Award Winner for ongoing commitment to outstanding energy management practices and reductions in greenhouse gas emissions. Long recognised for responsible investing, the 2017 award marks our tenth consecutive year (previously awarded as TIAA) as a Partner of the Year, and the eighth consecutive year at the Sustained Excellence level. The award is bestowed upon a diverse set of organisations that have demonstrated continued leadership in energy efficiency. Implementing sustainability measures across the portfolio aligns with our view that environmental, social and governance factors can produce attractive longterm returns while also contributing to positive societal outcomes, broader economic development and a healthy environment.



### Earned an A+ rating in latest Principles for Responsible Investment sustainability benchmark results

We earned an A+ rating in the latest benchmark assessment from 'Principles for Responsible Investment' (PRI), the world's leading proponent of responsible investment supported by the United Nations. The initiative is a premier global benchmark which assesses asset managers' integration of environmental, social and governance (ESG) factors into decision-making and ownership practices. The 2016 assessment reviewed 1,000 participants including all major global asset managers.









Jointly owned by TH Real Estate and Mirvac Group, 699 Bourke Street presents impressive sustainability features and embodies our commitment to preparing for Tomorrow's World:

- Awarded six Green stars by the Green Building Council of Australia.
- Largest solar power system on a commercial office in Melbourne leading to a reduction in greenhouse gas emissions by around 145 tonnes of CO<sub>2</sub> every year.
- Co-generation system provides a consistent level of heat and power to the building in a sustainable costeffective way.
- Detailed sub-metering to enable monitoring of building services in order to optimise efficiency.
- Innovative Organic Response lighting system with 3,500 sensors to track occupancy and natural light levels.
- Real-time digital energy usage signage to facilitate occupier engagement.
- Designed to create a healthy workplace and boost well-being by optimising natural daylight, encouraging natural ventilation, and boosting biophillia.
- 80,000 litre rainwater catchment system to maximise the use of natural resources.
- Green travel friendly with enough storage for electric car charging ports and 275 bikes.

# **Environmental Performance Disclosure**

Monitoring environmental performance is integral to our commitment to responsible property investment and management. The following analysis reviews our 2016 performance for the key impact areas of energy, water and waste. As a member of the European association for Investors in Non-Listed Real Estate Vehicles (INREV), we have tried to align our report with INREV's recommendations. Fig.2 details disclosure against the key performance indicators:

Fig.2: Absolute and like-for-like environmental performance

				1	Absolute		Like-for-like			
Units of measurement			Sustainability performance measures	2015	2016	% change	2015	2016	% change	
	MWh	3.1 Electricity	For landlord shared services [GRI 4: EN3]	591,130	638,867	8%	530,388	525,831	-1%	
			(Sub)metered exclusively to tenants [GRI 4: EN4]	34,297	36,251	6%	22,692	19,876	-12%	
			Total landlord-obtained electricity [GRI 4: EN3]	625,428	675,119	8%	553,080	545,708	-1%	
		3.2 District thermals	For landlord shared services [GRI 4: EN3]	46,948	56,703	21%	42,172	42,898	2%	
			(Sub)metered exclusively to tenants [GRI 4: EN4]							
Energy			Total landlord-obtained district thermals [GRI 4: EN3]	46,948	56,703	21%	42,172	42,898	2%	
		3.3 Fuels	For landlord shared services [GRI 4: EN3]	133,499	149,719	12%	108,198	102,504	-5%	
			(Sub)metered exclusively to tenants [GRI 4: EN4]	2,847	4,563	60%	618	696	13%	
			Total landlord-obtained fuels [GRI 4: EN3]	136,346	154,282	13%	108,817	103,200	-5%	
	No. of applicable properties		Energy and associated greenhouse gas (GHG) disclosure coverage	345	339	-2%	250	250		
	%		Proportion of energy and associated GHG estimated	9%	3%		9%	3%		
Greenhouse gas emissions	Tonnes CO <sub>2</sub> e	3.5 Direct	Scope 1 [GRI 4:EN15]	24,624	27,548	12%	19,957	18,860	-5%	
		3.6 Indirect	Scope 2 [GRI 4:EN16]	302,793	309,353	2%	272,352	258,816	-5%	
		3.6 Indirect	Scope 3 [GRI 4:EN17]	38,003	37,130	-2%	29,764	26,391	-11%	
้อ		Total	Scopes 1 + 2 (only)	327,417	336,901	3%	292,309	277,677	-5%	

Source: TH Real Estate's 'Tomorrow's World' environmental performance monitoring platform, administered by third parties; Verco Advisory Services for assets in Europe/Asia-Pacific, and JDM Associates for assets in America, 2016-17

# **Environmental Performance Disclosure (continued)**

Fig.2: Absolute and like-for-like environmental performance (continued)

	Units of measurement				Absolute		Like-for-like			
			Sustainability performance measures	2015	2016	% change 2015		2016	% change	
Water		3.8 Water	For landlord shared services [GRI: EN8 partial]	1,427,334	1,433,931	0%	1,252,426	1,216,263	-3%	
	Cubic metres (m³)		(Sub)metered exclusively to tenants	110,905	150,668	36%	95,726	107,694	13%	
			Total landlord-obtained water [GRI: EN8 partial]	1,538,239	1,584,598	3%	1,348,152	1,323,958	-2%	
	No. of applicable	e properties	Water disclosure coverage	116	107	-8%	70	70		
	%		Proportion of water estimated	26%	12%		26%	12%		
	Metric tonnes	3.10 Waste	Waste by disposal route [GRI 4: EN23]	20,892	20,460	-2%	17,233	18,836	9%	
	Proportion by weight (%)	3.11 Waste	Composting / anaerobic digestion	2%	2%		3%	2%		
Waste			Recycled	50%	52%		51%	51%		
			Off-site materials recovery facility	16%	20%		16%	21%		
			Incineration with energy recovery	17%	13%		15%	12%		
			Incineration with no energy recovery	0%	2%		0%	1%		
			Hazardous waste treatment facility	0%	0%		0%	0%		
			Landfill	14%	11%		15%	12%		
			Other	0%	0%		0%	0%		
	No. of applicable properties		Waste disclosure coverage	58	57	-2%	38	38		

Source: TH Real Estate's 'Tomorrow's World' environmental performance monitoring platform, administered by third parties; Verco Advisory Services for assets in Europe/Asia-Pacific, and JDM Associates for assets in America, 2016-17

# **Environmental Performance Disclosure (continued)**

Fig.3: Intensity metrics

			Industrial		Office		Retail			Residential				
	Units of measurement	Sustainability performance measures	2015	2016	% change	2015	2016	% change	2015	2016	% change	2015	2016	% change
Energy	kWh/sq m/ year	<b>Building energy intensity</b> [GRI 4: CRE1]	19	18	0%	246	235	-4%	79	88	11%	82	78	-4%
Greenhouse gas emissions	kgCO <sub>2</sub> e/sq m/year	<b>Greenhouse gas intensity</b> [GRI 4: CRE3]	7	6	-5%	106	95	-10%	24	22	-9%	28	27	-2%
	Net Lettable Area (sq m)	Energy and associated GHG disclosure coverage	246,615	266,317	8%	1,854,147	2,220,523	20%	1,776,908	1,715,393	-3%	985,934	1,058,128	7%
	Number of applicable properties	Energy and associated GHG disclosure coverage	10	12	20%	111	129	16%	97	93	-4%	50	55	10%
Water	m³/sq m/year	Water intensity	N/A	N/A	N/A	0.7	0.6	-21%	0.7	0.7	-1%	12	12	-1%
	Net Lettable Area (sq m)	Water disclosure coverage	0	0	N/A	240,440	396,699	65%	1,321,525	1,259,325	-5%	4,649	4,649	0%
	Number of applicable properties	Water disclosure coverage	0	0	N/A	31	35	13%	44	42	-5%	2	2	0%

Source: TH Real Estate's 'Tomorrow's World' environmental performance monitoring platform, administered by third parties; Verco Advisory Services for assets in Europe/Asia-Pacific, and JDM Associates for assets in America, 2016-17

## Environmental Performance Disclosure (continued)

### **Data Qualifying Notes:**

**Fig.1:** Tier 1 assets are those assets that have the equivalent annual energy spend of c.\$250,000 and the opportunity to achieve an ambitious standard of upper quantile energy efficiency performance in line with market best practice. Tier 2 assets are those assets that either have the equivalent annual energy spend of c.\$250,000 or an opportunity to achieve energy efficiency performance in line with market best practice. Tier 3 assets are those assets that do not meet the either Tier 1 or Tier 2 criteria. On a case-by-case basis, assets may be allocated tiers for reasons other than those highlighted above (for example, if of particular asset management focus or investor interest). In all cases, Tiers are agreed with the respective Asset Managers.

**Fig.2/3:** This environmental performance summary covers 1 January 2015 to 31 December 2016 and focuses on TH Real Estate's directly managed assets. This includes the 'landlord obtained' utility supplies and managed waste. Electricity or gas that is sub-metered to occupiers and, therefore, capable of separate itemisation, is included in the absolute totals but shown separately in this report as Scope 3 emissions. The carbon footprint is therefore combined based on Scope 1, 2 and 3 impacts (in accordance with the GHG Protocol). This same principle of itemisation applies for water consumption.

**The total absolute impact analysis** (as the portfolio stood in each year) represents our total carbon, water and waste footprints from the activities under our direct control in the buildings we directly manage. This includes all directly-managed properties, irrespective of when they were acquired or disposed. Void consumption was also taken into account.

**The like-for-like analysis** uses a static portfolio approach, which includes only those directly-managed properties (i.e. those where TH Real Estate collects environmental data as part of the environmental reporting programme) that were held in the portfolio for the duration of the reporting period and the comparison year (1 January 2015 to 31 December 2015). It therefore allows us to compare exactly the same group of properties year-on-year. The following properties were excluded from the like-for-like analysis because they underwent a major refurbishment or development during the reporting period:

- · Commonwealth House, London, UK
- · The Point, London, UK
- · St. James Shopping Centre, Edinburgh, UK
- · 6-8 Fenchurch Buildings, London, UK
- · 99-100 Fenchurch Street, London, UK
- · Swindon Designer Outlet Mall, Swindon, UK

**Asset types:** Assets fall into several asset classes, including retail assets, industrial assets, offices and residential sites. Floor area based normalisation for this fund is therefore broken down by asset type, where relevant.

**Energy, carbon, and water intensities** have been calculated by using floor area to normalise consumption and emissions. Where we only collect floor area information as Gross Internal Area, we have applied industry-standard ratios to convert it to Net Lettable Area to allow comparison between countries.

**Portfolio churn:** Several assets were acquired and disposed during the reporting timeframes; they were included in absolute reporting and excluded from Like-for-Like reporting. Environmental data outside of the hold period of TH Real Estate ownership window have been excluded.

**Estimations:** Data are collected from a number of sources for the purpose of environmental performance reporting. These include: automatic meters, utility bills and meter reads from property managers. Where data is missing, we have estimated data based on data already received for a property. In this disclosure, estimation refers to filling invoice gaps, not to whether invoices are based on "estimated" or "actual" readings.

**Emissions factors:** We have used carbon emission factors from DEFRA 2016 (www.gov.uk/government/publications/greenhouse-gas-reporting-conversion-factors-2016) and IEA.org factors for non-UK electricity use.

### Verification statement for TH Real Estate

Verco Advisory Services (Verco) hereby confirm that the environmental data consumption reported for TH Real Estate has been verified through a trend and variance analysis. There has been extensive correspondence with the data collectors to review the accuracy of the data. The verification has been done in line with the ISO 14064-3 standard.

The verification checks are delivered by Verco, a specialist sustainability consultancy, on the sustainability disclosures related to TH Real Estate assets. This provides investors and other stakeholders with confidence in the reported data.

Paul Stepan Head of Policy, Strategy and Compliance Verco Advisory Services

## Meet the team



Abigail Dean

### **Head of Sustainability**

With 11 years' experience of working in the built environment, Abigail joined TH Real Estate in 2016 to lead on sustainability, and help the business deliver its mission to invest in Tomorrow's World. Abigail oversees the Sustainability Strategy, which positions us as a global leader on ESG issues, and ensures the business is well placed to pursue growth opportunities, whilst minimising the risk of accelerated depreciation and early obsolescence within TH Real Estate's portfolio of assets.

Abigail previously worked at JLL, where she led on sustainability for the Property and Asset Management business, embedding it into core processes and deliverables.

Abigail is an active member of the Better Buildings Partnership and sits on a number of their working groups. She has also contributed to the World Green Building Council's Better Places for People campaign.



Richard Hamilton-Grey

## Sustainability Manager, Europe and Asia-Pacific

Richard is responsible for our Corporate Sustainability and Responsible Property Investment programmes. He supports fund and asset teams with the active management and integration of environmental, social and governance risks, into all aspects of their portfolios.

Previously at Land Securities, Richard was responsible for energy management across office, retail and leisure portfolios. Whilst at the Institute for Sustainability, he managed a number European-wide Responsible Property Investment programmes.

Through managing a number of sustainable property innovation programmes, Richard has strong links with education institutions specialising in sustainability in real estate. Richard holds a first class degree in International Development from the University of Liverpool and a Masters from the University of London. He also sits on a number of working groups at the Better Buildings Partnership.



Meghan Johnson

### Sustainability Associate, US

With nine years' experience working in finance and social impact, Meghan is responsible for sustainability initiatives in the US. Prior to her current role, she worked as a strategic analyst at Nuveen.

Meghan started her career at Merrill Lynch Global Wealth and Investment Management as a product manager. She also served as a special projects coordinator at FINCA Bank Georgia, a Eurasian subsidiary of the microfinance organisation FINCA International, Inc. There, she was responsible for integrating and monitoring environmental, social and governance (ESG) principles in lending processes, methodology control, and new product development. She joined TH Real Estate in 2016.

Meghan graduated from Harvard University with a Bachelor's degree in Economics, and has lived and worked in Latin America and Eurasia.

T: +442037278448

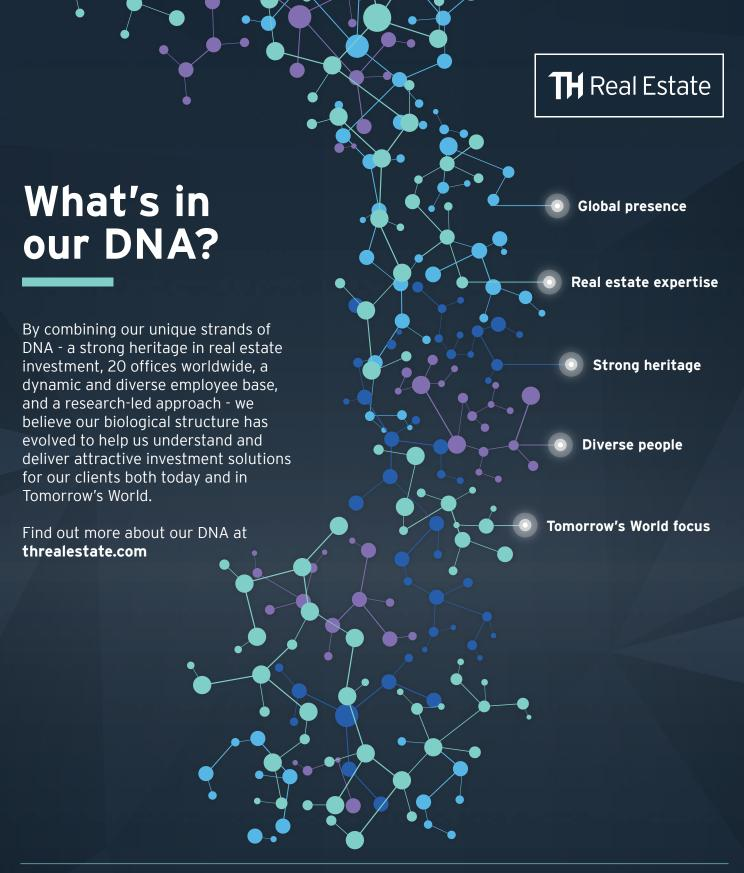
E: abigail.dean@threalestate.com

T: +442037278408

E: richard.hamilton-grey@threalestate.com

T: +12129166095

E: meghan.johnson@threalestate.com



Past performance is no guarantee of future performance. This document is intended solely for the use of professionals and is not for general public distribution. All information is sourced to TH Real Estate and as at the 31 March 2017. Nothing in this document is intended to or should be construed as advice. This document is not a recommendation to sell or purchase any investment. It does not form part of any contract for the sale or purchase of any investment. Real estate investments are subject to various risks, including fluctuations in property values, higher expenses or lower income than expected, currency movement risks and potential environmental problems and liability. This document is not directed at or intended for any person (or entity) who is citizen or resident of (or located or established in) any jurisdiction where its use would be contrary to applicable law or regulation [or would subject the issuing companies or products to any registration or licencing requirements]. TH Real Estate is a name under which Nuveen Real Estate Management Limited, Nuveen Singapore Private Limited and TH Real Estate (Australia) Limited, provide investment products and services. TH Real Estate is an investment affiliate of Nuveen, LLC ("Nuveen"), the investment management arm of TIAA. Nuveen Real Estate Management Limited (reg. no. 2137726) is an affiliate of Nuveen, LLC and is incorporated and registered in England and Wales with registered office at 201 Bishopsgate, London EC2M 3BN. It is authorised and regulated by the Financial Conduct Authority to provide investment products and services. For the activities carried out in Germany, the German branch of Nuveen Real Estate Management Limited is also subject to the limited regulatory supervision of the German Federal Financial Supervisory Authority (Bundesanstalt für Finanzdienstleistungsaufsicht - BaFin). This document is issued by TH Real Estate (Australia) Limited ABN 98106 690 444, AFSL 460770 This document is intended solely for the use of wholesale clients, as defined in section 761G of the Corporations Act 2001 (Cth) and is not for general public distribution. This document is issued by Nuveen Singapore Private Limited (Company no. 201322659M), (incorporated and registered in Singapore with registered office at One George Street #14-05 Singapore 049145) which is authorised and regulated by the Monetary Authority of Singapore TH Real Estate is a real estate investment management holding company owned by Teachers Insurance and Annuity Association of America (TIAA). TH Real Estate securities products distributed in North America are advised by UK regulated subsidiaries or TIAA-CREF Alternatives Advisors, LLC, a registered investment advisor and wholly owned subsidiary of TIAA, and distributed by Nuveen Securities, LLC, member FINRA. COMP201700384 Brochure designed by Saentys +44 (0)20 7407 8717 | www.saentys.com | info@saentys.com